



UBAM - BIODIVERSITY RESTORATION

Class KC GBP (capitalisation share)

Factsheet | March 2024

FUND CHARACT	ERISTICS
Legal form	UBAM is a Luxembourg SICAV (UCITS, Part I of the Luxembourg law of 17/12/2010)
Fund domicile	LUXEMBOURG
SFDR Classification	Art. 9
Currency	GBP
NAV	93.09
Fund's AUM	USD 55.44 mio
Track record since	05 November 2021
Minimum investment	-
Subscription	Daily
Redemption	Daily
Price publication	www.ubp.com
Management fee	0.55 %
Number of holdings	50

SPECIFIC RISKS

ISIN

Telekurs

Bloomberg ticker

Counterparty risk, currency risk, emerging markets risk, ESG and sustainability risk, liquidity risk

LU2351028977

111993456

UBUBRKC LX

Further information on the fund's potential risks can be found in the prospectus or in the Key Investor Information Documents or Key Information Documents available on www.ubp.com. Any capital invested may be at risk and investors may not get back some or all of their original capital.

	Fund I	ndex
ESG Quality Score	7.73	
Environmental	6.01	
Social	5.73	
Governance	6.79	
Weighted Average Carbon Intensity*	134.91	
Source: @2024 MSCI ESG Research	LLC - Reproduce	ed bv

permission. *(tons C02e/\$M Sales)

ABOUT THE FUND

The Fund seeks to grow capital and generate income primarily by investing in worldwide equities, including emerging countries. The Fund is actively managed and relatively concentrated (typically under 50 names names) with low turn-over.

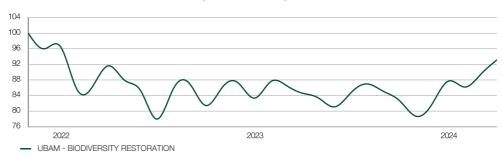
The Fund will invest primarily in biodiversity fixers (companies which through their revenues are reducing biodiversity loss) and value chainchain champion companies (companies which are not necessarily traditional impact companies, but have huge supply chains and are taking this responsibility seriously).

The investment strategy relies on external ESG ratings, as well as internal analysis.

The construction of the universe is driven by positive inclusion, rather than exclusion. The Investment Manager builds a universe through adherence to the intensity of biodiversity contribution "B-IMAP" system and positive ESG credentials. The Investment Manager performs a negative screening, based on the exclusion list and ESG profile to filter the investment universe. Impact and ESG credentials are fully integrated into decision making regarding the purchase, sale and position-sizing of underlying holdings. The 'B-IMAP' score in combination with ESG and financial analysis will determine the size of the positions in the portfolio. The Fund may invest up to:

- 100% of its net assets in Small and Mid-Capitalization with a minimum market capitalization of EUR 150 million.
- 20% of its net assets in fixed income and money market instruments

PERFORMANCE EVOLUTION GBP (NET OF FEES)



Performance over 10 years or since inception. Source of data: UBP. Exchange rate fluctuations can have a positive or a negative impact on performance. Past performance is not a reliable indicator of future results. The value of investments can fall as well as rise.

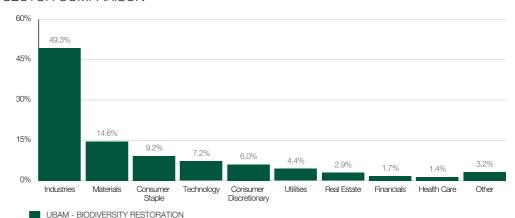
PERFORMANCE HISTORY GBP (NET OF FEES)

	March 2024	YTD	2023	2022	2021		
UBAM - BIODIVERSITY RESTORATION	4.26 %	6.15 %	5.24 %	-13.66 %	-3.49 %		
	3 months	6 months	1 year	3 years	5 years	10 Years	Since inception
UBAM - BIODIVERSITY RESTORATION	6.15 %	12.56 %	10.02 %				-6.91 %

UBAM - BIODIVERSITY RESTORATION 6.15 % 12.00 /0 10.02 /0

Since launch. Source of data: UBP. Exchange rate fluctuations can have a positive or a negative impact on performance. Past performance is not a reliable indicator of future results. The value of investments can fall as well as rise. Past performance figures are stated in the currency of the share class and calculated with dividends reinvested; they are free of ongoing charges. The calculation does not take into account sales commissions and other fees, taxes and applicable costs to be paid by the investor. For example, with an investment of EUR 100, the actual investment would amount to EUR 99 in the case of an entrance fee of 1%. At investor level, additional costs may also be incurred (e. g. front-end load or custody fee charged by the financial intermediary).

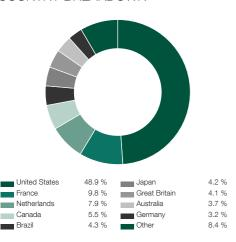
SECTOR COMPARISON



Source of data: UBP

UBAM - BIODIVERSITY RESTORATION

COUNTRY BREAKDOWN



Source of data: UBF

MAIN HOLDINGS

Asset	Sector	Fund weight	
XYLEM INC	Industrials	4.4%	
TRANE TECHNOLOGIES PLC	Industrials	4.0%	
ARCADIS NV	Industrials	3.8%	
ADVANCED DRAINAGE SYSTEMS INC	Industrials	3.7%	
TETRA TECH INC	Industrials	3.6%	
CLEAN HARBORS INC	Industrials	3.5%	
STANTEC INC	Industrials	3.2%	
GEA GROUP AG	Industrials	3.1%	
WASTE CONNECTIONS INC	Industrials	3.0%	
BADGER METER INC	Information Technology	3.0%	

Source of data: LIBP

PORTFOLIO COMPOSITION - MONTHLY EVOLUTION

	March	February	January	December	November
Weight of the top ten holdings	35.24 %	35.11 %	34.22 %	33.79 %	35.04 %
Number of holdings	50	48	49	49	48
Large caps (> USD 10 billion)	47.24 %	42.19 %	38.45 %	38.77 %	35.02 %
Mid caps (USD 2-10 billion)	41.68 %	46.09 %	48.73 %	47.48 %	50.78 %
Small caps (< USD 2 billion)	11.08 %	11.72 %	12.82 %	13.75 %	14.20 %

Source of data: UBP

ADMINISTRATION

Management Company

UBP Asset Management (Europe) S.A., 287-289, route d'Arlon, L-1150 Luxembourg

General distributor, Swiss representative and Swiss paying agent

Union Bancaire Privée, UBP SA, 96-98 rue du Rhône, CH-1211 Geneva 1

Administrative agent, registrar and transfer agent

CACEIS Bank Luxembourg Branch, 5, allée Scheffer, L-2520 Luxemboura

Custodian bank

BNP Paribas S.A. Luxembourg Branch 60 avenue J.F. Kennedy, L-1855 Luxembourg

Deloitte Audit S.à.r.l, 20 Boulevard de Kockelscheuer, L-1821 Luxembourg

Legal form

UBAM is a Luxembourg SICAV (UCITS, Part I of the Luxembourg law of 17/12/2010)

REGISTRATION AND DOCUMENTATION

Countries where Distribution is Authorised

Depending on the country, certain share classes may or may not be registered for public distribution. The registered share classes are recorded in a Key Investor Information Document (KIID). Investors are invited to inform themselves about the registered share classes or to request copies of the relevant KIIDs from the fund's headquarters, the general distributor (Union Bancaire Privée, UBP SA, Geneva), or from the local representative for their country.

Registered Office UBP Asset Management (Europe) S.A., 287-289, route d'Arlon, L-1150 Luxembourg

Representatives

Portugal

Austria Erste Bank der Österreichischen Sparkassen AG, 21 Graben, A-1010 Wien

Caceis Belgium Fund Administration Service & Technology Network Belgium, Avenue du Port 86 C, b320, B-1000 Bruxelles Belgium

Caceis Bank, 1-3, Place Valhubert, F-75206 Paris Cedex 13 France

State Street Bank S.p.A., con sede legale in Via Ferrante Aporti, 10, 20125 Milano Allfunds Bank S.A., via Santa Margherita 7, I-20121 Milano BNP Paribas Securities Services, Succursale di Milano, con sede in Milano, Piazza Lina Bo Italy

BEST - Banco Electronico de Serviço Total S.A., Praça Marquês de Pompal, no. 3 - 3° 1250

161 Lisboa Union Bancaire Privee, UBP SA, Singapore Branch, Level 24, One Raffles Quay, South Tower, Singapore 048583 Singapore

Allfunds Banks S.a., 57 Nuria, E-28034 Madrid Spain

UBP Gestion Institutional S.A., Avenida Diagonal 520 2°, 2a-B, E-08006 Barcelona

Sweden Skandinaviska Enskilda Banken AB (PUBL) ("SEB"), 106 40 Stockholm Union Bancaire Privée, UBP SA, 96-98 rue du Rhône, CH-1211 Genève 1 Switzerland United Kingdom Union Bancaire Privée, 26-37 Seymour Mews, London, W1H 6BN

OTHER COUNTRIES

GLOSSARY

Benchmark

Index used as basis for measuring the performance of an investment fund. Also called

reference index or comparison index.

THIS IS A MARKETING DOCUMENT. It reflects the opinion of Union Bancaire Privée, UBP SA or any entity of the UBP Group (hereinafter "UBP") as of the date of issue. It is not intended for distribution, publication, or use in any jurisdiction where such distribution, publication, or use would be unlawful, nor is it directed at any person or entity at which it would be unlawful to direct such a document.

This document has been made on a best-effort basis, is furnished for information purposes only and does not constitute an offer or a recommendation to purchase or sell any security, unless Inis document has been made on a best-effort basis, is furnished for information purposes only and does not constitute an offer or a recommendation to purchase or sell any security, unless otherwise provided for in the present disclaimer. The opinions herein do not take into account individual investors' circumstances, objectives, or needs. Each investor must make his own independent decisions regarding any securities or financial instruments mentioned herein. Before entering into any transaction, each investor is urged to consider the suitability of the transaction in relation to his particular circumstances and to independently review, with professional advisors as necessary, the specific risks incurred, in particular at financial, regulatory and tax levels. The information and analysis contained herein has been based on sources believed to be reliable. However, UBP does not guarantee its timeliness, accuracy, or completeness, nor does it accept any liability for any loss or damage resulting from its use. All information and opinions are subject to change without notice. **PAST PERFORMANCE IS NO GUARANTEE OF CURRENT OR FUTURE RETURNS.** This document has not been produced by UBP's financial analysts and is not to be considered as financial research. The investments mentioned herein may be subject to risks that are difficult to quantify and to integrate into the valuation of investments.

The present document constitutes neither an offer nor a solicitation to subscribe for shares in the fund(s) or sub-fund(s) mentioned, in any jurisdiction where such an offer or solicitation would not be authorised, or to any person to whom it would be unlawful to make such an offer or solicitation. It does not replace the prospectus or any other legal documents that can be obtained free of charge from the registered office of the funds.

Any subscribtions not based on the fund's latest prospectus. KIID or annual or semi-annual reports shall not be acceptable. This document is confidential and intended only for the use of the

Any subscriptions not based on the fund's latest prospectus, KIID or annual or semi-annual reports shall not be acceptable. This document is confidential and intended only for the use of the

person to whom it was delivered. This document may not be reproduced (in whole or in part) or delivered to any other person without the prior written approval of UBP. The Swiss representative and paying agent is Union Bancaire Privée, UBP SA, 96-98, rue du Rhône, P.O. Box 1320, 1211 Geneva 1, Switzerland (UBP). The prospectus, articles of association, KIID and annual and semi-annual reports may be obtained free of charge from UBP as well as from UBP Asset Management (Europe) SA, 287-289 route d'Arlon, 1150 Luxembourg, Grand Duchy of Luxembourg.

In Switzerland, UBP is authorised and regulated by the Swiss Financial Market Supervisory Authority (FINMA); in the United Kingdom, it is authorised by the Prudential Regulation Authority (PRA) and regulated by the Financial Conduct Authority (FCA).